

DALIDO (E M

Art. 160034

Product features



- DALI-2 connects to two BUS
- Output current 100 mA
- Max. output power 1.6 W
- For luminaires with protection class I,II
- 5 years warranty





Product specifications

160034 ID DALI BUS100 FV1

Typ output current, DALI	Max. output current, DALI	Input Voltage	Typ Output Voltage	Efficiency @ full load	Dimension LxWxH (mm)
100 mA	130 mA	220240 Vac	16 V	62%	80.7x30x15

Electrical specifications

Mains voltage supply

Rated input voltage range	220240 Vac
Max. input voltage range	198264 Vac
Rated frequency range	50/60 Hz
Max. input current	0.03 A @ 230 Vac

Protection against voltage peaks

Withstand voltage	l/p-O/p: 3.75 kVac, < 5 mA 60 sec
Mains surge immunity	L-N 1 kV

Output data

Output	DALI
Max.level voltage DC DALI	18.4 V
Min.level voltage DC DALI	13.6 V
Typ.level voltage DC DALI	16 V

Protection functions output side

Short circuit protection	Yes
	165

Dimming operation and interface

|--|

page 1



Art. 160034

Connection terminals

Connection terminal type	45° push in terminal
Wire cross section Input and output wire: 0.51.5 mm ²	
Wire stripping length 89 mm	
Degree of protection	
Protection rating IP20	
	·
Operating data	
Noise level	< 20 dB, at full load @ 100 cm distance

Supplementary instructions

• The luminaire manufacturer is responsible for measuring and verifying the EMI compliance of the complete luminaire, as the level of radio interference will vary depending on the luminaire construction. Especially primary and secondary cable lengths and their routing may have a significant effect on radio interference.

Protection

- Over current protection: Hiccup mode. Protection device will trigger when load current exceeds specified output current and will auto recover after the fault mode is removed.
- Output short circuit behavior has no delay, retry and restart period of shutdown mechanism, but short circuit proof. The ID DALI BUS100 FV1 keeps working even output is short with limited max.output current.

Additional product data

- ID DALI BUS100 FV1 is developed according to EN 62386-101 Ed.2.1 also known as DALI-2. ID DALI BUS100 FV1 is a power supply, rated at 16 V DC and providing 100 mA.With the provided 100 mA current up to 50 DALI loads can be connected. Standard DALI loads are specified to consume max. 2 mA. Some DALI control devices may consume more than 2 mA (e.g.MSensor G3). If such devices are connected to the ID DALI UBS FV1 the amount of possible connected devices will be reduced. This has to be considered during the application design.
- Compact form factor combined with detachable mounting flaps allowing high installation flexibility, e.g. in luminaire or behind wall sockets or switches.

version: 20240222-1.0



Art. 160034

Environmental specifications		
Operating temperature	-20+65°C	
Storage temperature	-40+85°C	
Working humidity	10%90%	
Store humidity	5%90%	
Lifetime	at Tc 85°C: 50,000 hrs; at Tc 75°C: 100,000 hrs @ 230 Vac	
Maximum Tc temperature	85°C	

Safety & EMC compliance

ENEC+CE

CCC		

SAA	

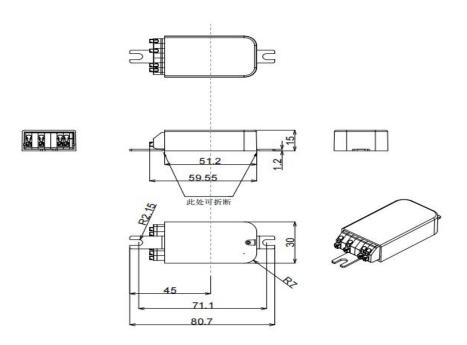
version: 20240222-1.0



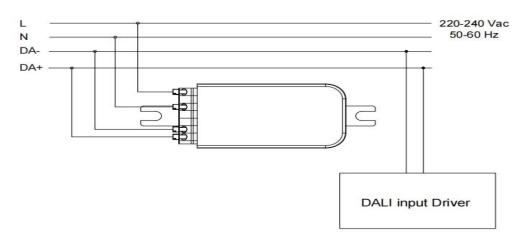
Art. 160034

Dimensions		
Housing dimensions		
Length (L)	80.7 mm	
Width (W)	30 mm	
Height (H)	15 mm	
Weight	0.021 kg	

Packaging details	
Packing units	234 pcs
Carton size	300 x 243 x219 mm
Weight	5.57 kg



Wiring diagram



- All connections must be as short as possible to ensure good EMI performance.
- Incorrect wiring can damage BUS.
- · The wire must be well protected against short circuit.

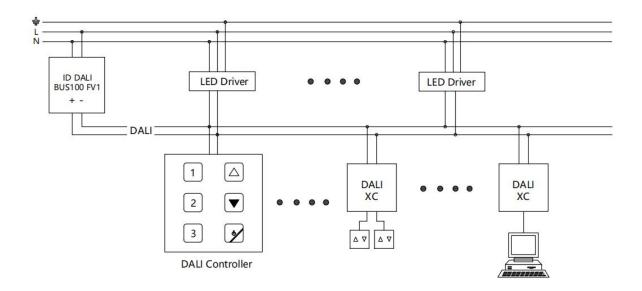
page 4

Errors excepted. We reserve the right to make alterations in the interest of improving our products.



Art. 160034

Installation



Matters need attention

- This DALI Bus power Supply is not allowed to be connected with other DALI Bus power supplies on the same line. This may cause damage to the device and all other devices connected to the control wires.
- DALI signals are not SELV. Therefore the same procedures should be applied as working with mains voltage.
- The DALI signal wires must not drop more than 2 V.

version: 20240222-1.0