



Product features

- Mymesh dimming adjustable power LED driver
- Flicker-free LED driver
- Current adjustment via NFC
- Output current 50...400 mA
- Max. output power 75 W
- Constant lumen output (CLO)
- For luminaires with protection class I
- 5 years warranty





CE D

Product specifications

160587 ID LCCB 75/230/50-400 B NFC FV1 MM

Output current	Input voltage	Output voltage	Efficiency @ full load	Current accuracy	Power factor	Dimension LxWxH (mm)
50 mA	220240 Vac 220240 Vdc	50220 Vdc	86%	- ± 5%	0.9	278x30x16
150 mA		50220 Vdc	91%			
300 mA		50220 Vdc	92%			
400 mA		50187.5 Vdc	92%			

Electrical specifications

Mains voltage supply

Rated input voltage range	220240 Vac
Max. input voltage range	198264 Vac
Rated frequency range	0/50/60 Hz
Max. input current	0.46 A @ 230 Vac

Battery operation

DC voltage range	220240 Vdc
Max. DC voltage range	176276 Vdc

Protection against voltage peaks

Withstand voltage	I/p-FG: 1.5 kVac, < 5 mA 60 sec
Mains surge immunity	L-N 1 kV, L-FG 2 kV, N-FG 2 kV

Total harmonic distortion (THD)

rotal harmonic distortion (The)				
At rated input voltage range @ full load	15%			



ID LCCB 75/230/50-400 B NFC FV1 MM Art. 160587

Output data

Output current tolerance	± 5% at rated input voltage range
No load output voltage	250 Vdc
Ripple output current	5% (ripple = peak/average total 100 Hz)
Output PstLM	≤ 1 at full load @ rated input voltage
Output SVM	≤ 0.4 at full load @ rated input voltage

Protection functions output side

Overvoltage protection	The output voltage is less than or equal to 250 V		
Overpower protection	The output power is less than or equal to 85 W		
Short circuit protection	Yes		

Dimming operation and interface

Dimming range	1%100%
Standby power consumption	0.3 W

Connection terminals

Connection terminal type	0° push in terminal		
Wire cross section	Input wire: 0.51.5 mm²; Output wire: 0.21.5 mm²		
Wire stripping length	89 mm		
Degree of protection			
Protection rating	IP20		

Operating data

Output current range	NFC control adjusts the current: 50400 mA
Default current	50 mA
Output voltage range	50220 Vdc
Noise level	< 20 dB, at full load @ 100 cm distance

Circuit breaker / Inrush current

	Inrush current lpeak: 22 A			Inrush current Twidth: 220 µs		
MCB loading quantity	MCB type	B10	C10		B16	C16
	Units	22	22		35	35

Supplementary instructions

- The luminaire manufacturer is responsible for measuring and verifying the EMI compliance of the complete luminaire, as
 the level of radio interference will vary depending on the luminaire construction. Especially primary and secondary cable
 lengths and their routing may have a significant effect on radio interference.
- Hiccup mode. Protection device will trigger when short circuit and will auto recover after the fault mode is removed



Installation instruction

- Install the LED driver in the direct neighborhood of other Mymesh products.
- The LED driver contains an antenna for wireless communication with other Mymesh products. Operation of the antenna should not be disrupted.
- Do not mount the LED driver inside a metal housing or directly next to a large metal object.
- Some glass and plastic materials influence the operation of an antenna.
- Contact Mymesh in case of doubt via: https://mymesh.nl/contact/

Cupower configuration

- Mymesh is a unique, fully wireless control system. For more information about Mymesh: https://mymesh.nl/
- The LED driver is Mymesh smart ready.
- When the LED driver is powered, the connected lamp goes on.
- The Mymesh software licence is delivered separately to the client and activated during commissioning of the Mymesh solution.
- The LED driver is compatible to work with Mymesh enabled equipment.
- The LED driver is configurable via the Mymesh app and management system.

Environmental specifications		
Operating temperature	-20+50°C	
Storage temperature	-25+85°C	
Working humidity	10%90%	
Store humidity	5%90%	
Lifetime	at Tc 80°C: 50,000 hrs; at Tc 70°C: 100,000 hrs @ 230 Vac	
Maximum Tc temperature	80°C	

Safety & EMC compliance

ENEC+CE	ccc	SAA

page 3

version: 20240222-1.0



ID LCCB 75/230/50-400 B NFC FV1 MM

Art. 160587


Dimensions

Housing dimensions

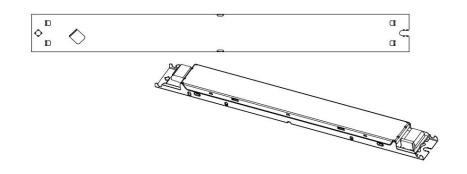
Length (L)	278 mm
Width (W)	30 mm
Height (H)	16 mm
Weight	0.177 kg

Packaging details


Packing units	20 pcs
Carton size	299 x 128 x 103 mm
Weight	4.5 kg







Wiring diagram



- All connections must be as short as possible to ensure good EMI performance.
- The luminaire wire should keep a certain distance from the LED power supply and other wires (5...10 cm is preferred).
- No secondary switches are allowed.
- Incorrect wiring can damage the LED.
- The wire must be well protected against short circuit.



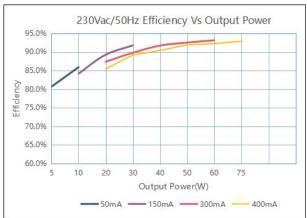
ID LCCB 75/230/50-400 B NFC FV1 MM

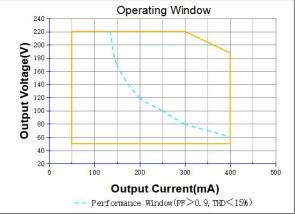
Art. 160587

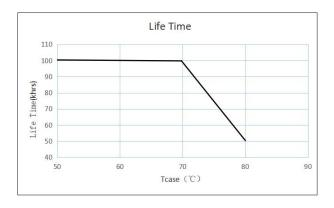
Technical information











It's important to set the output current (AOC value) according to the LED voltage and make sure the power is within 75 W + 5%

Example of AOC settings

V LED (Vdc)	AOC max	Pout (W)
220	50 mA	11
220	150 mA	33
220	300 mA	66
187.5	400 mA	75