

XZ-YL16D-400040-D Art. 160600

Product features



- Independent isolated adjustable power color temperature LED driver
- Flicker-free LED driver
- DIP control adjusts the current
- Output current 200...400 mA by DIP switch adjust
- Max. output power 16 W
- For luminaires with protection class II
- 5 years warranty





Product specifications

160600 XZ-YL16D-400040-D

Output current	Input voltage	Output voltage	Efficiency @full load	Current accuracy	Power factor	Dimension LxWxH (mm)
200 mA		3040Vdc -	84%	± 15 mA ± 5%	- 0.5	126x38x25
250 mA	220 240 1/22		87%			
350 mA	220240 Vac		87%			
400 mA			87.5%			

Electrical specifications

Mains voltage supply

Rated input voltage range	220240 Vac
Max. input voltage range	198264 Vac
Rated frequency range	50/60 Hz
Max. input current	0.18 A @ 230 Vac

Protection against voltage peaks

Withstand voltage	I/p-O/p: 3.75 kVac, < 5 mA 60 sec		
Mains surge immunity	L-N 1 kV		

Output data

Output current tolerance	200-250 mA ± 15 mA at rated input voltage range
Output current tolerance	350-400 mA ± 5% at rated input voltage range
No load output voltage	50 Vdc
Ripple output current	5% (ripple = peak/average total 100 Hz)
Output PstLM	≤ 1 at full load @ rated input voltage
Output SVM	≤ 0.4 at full load @ rated input voltage

page 1



Art. 160600

Protection	functions	output side
------------	-----------	-------------

Short circuit protection	Yes
	·
Connection terminals	
Connection terminal type	45° Push in terminal
Wire cross section	Input wire: 0.751.5 mm ² ; Output wire: 0.51.5 mm ² ;
Wire stripping length 89 mm	
Degree of protection	
Protection rating IP20	
Operating data	
Set output current	DIP Switch adjusts the current: 200-400 mA
· · · · · · · · · · · · · · · · · · ·	DIP Switch adjusts the current: 200-400 mA 200 mA
Set output current Default current Output voltage range	<u> </u>

Circuit breaker / Inrush current

	Inrush current Ipeak: 10.4 A			Inrush current Twidth: 145 µs		
MCB loading quantity	MCB type	B10	C10		B16	C16
	Units	43	72		69	116

Supplementary instructions

• The luminaire manufacturer is responsible for measuring and verifying the EMI compliance of the complete luminaire, as the level of radio interference will vary depending on the luminaire construction. Especially primary and secondary cable lengths and their routing may have a significant effect on radio interference.

Protection

- Over voltage protection: Hiccup mode. Protection will trigger when load voltage exceed specified output voltage and will auto recover after the fault mode is removed.
- Short circuit protection: Hiccup mode. Protection device will trigger when short circuit and will auto recover after the fault mode is removed.

version: 202301202-1.01.0



Art. 160600

Environmental specifications

Operating temperature	-20+45°C
Storage temperature	-25+85°C
Working humidity	10%90%
Store humidity	5%90%
Lifetime	at Tc 80°C: 30,000 hrs; at Tc 70°C: 50,000 hrs; @ 230 Vac
Maximum Tc temperature	80°C

Safety & EMC compliance

ENEC+CE

CCC		

SAA			

version: 202301202-1.01.0



Art. 160600

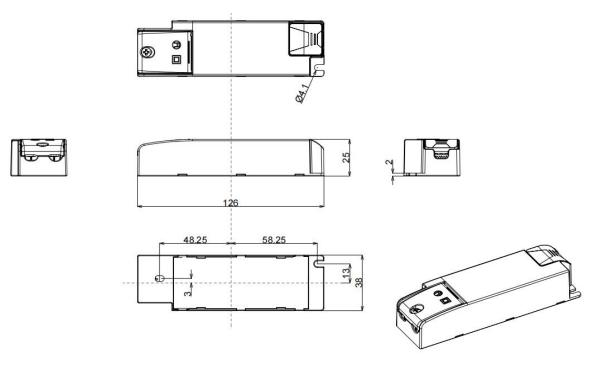
Dimensions

Housing dimensions

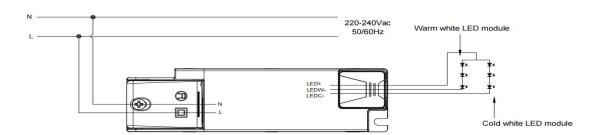
Length (L)	126 mm
Width (W)	38 mm
Height (H)	25 mm
Weight	0.067 kg

Packaging details

Packing units	100 pcs
Carton size	390 x 262 x 158 mm
Weight	7.35 kg



Wiring diagram




- All connections must be as short as possible to ensure good EMI performance.
- The luminaire wire should keep a certain distance from the LED power supply and other wires (5 10 cm is preferred).
- No secondary switches are allowed.
- Incorrect wiring can damage the LED.
- The wire must be well protected against short circuit.

page 4



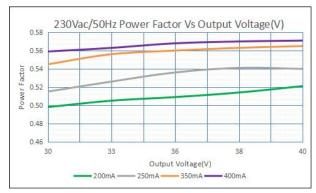
Art. 160600

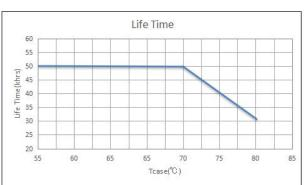
Adjustable output current with dip-switch

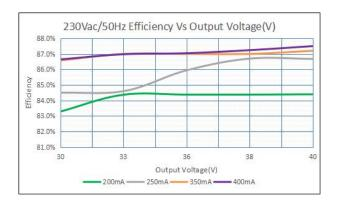


lout	1	2
200 mA	OFF	OFF
250 mA	ON	OFF
350 mA	OFF	ON
400 mA	ON	ON

Technical information







version: 202301202-1.01.0