

XZ-YL09D-400018-B Art. 164486

#### **Product features**



- Independent isolated adjustable power color temperature LED driver
- Flicker-free LED driver
- DIP control adjusts the current
- Output current 100...180 mA by DIP switch adjust
- Max. output power 7.2 W
- For luminaires with protection class II
- 5 years warranty





## **Product specifications**

#### 164486 XZ-YL09D-400018-B

| Output current | Input voltage | Output voltage | Efficiency<br>@ full load | Current accuracy | Power factor | Dimension<br>LxWxH (mm) |
|----------------|---------------|----------------|---------------------------|------------------|--------------|-------------------------|
| 100 mA         | - 220240 Vac  | 3040 Vdc       | 79%                       | ± 15 mA          | 0.5          | 126x38x25               |
| 120 mA         |               |                | 82%                       |                  |              |                         |
| 155 mA         |               |                | 83%                       |                  |              |                         |
| 180 mA         |               |                | 85%                       |                  |              |                         |

## **Electrical specifications**

## Mains voltage supply

| Rated input voltage range | 220240 Vac       |
|---------------------------|------------------|
| Max. input voltage range  | 198264 Vac       |
| Rated frequency range     | 50/60 Hz         |
| Max. input current        | 0.13 A @ 230 Vac |

## Protection against voltage peaks

| Withstand voltage    | l/p-O/p: 3.75 kVac, < 5 mA 60 sec |
|----------------------|-----------------------------------|
| Mains surge immunity | L-N 1 kV                          |

## **Output data**

| Output current tolerance | 100-180 mA ± 15 mA at rated input voltage range |  |
|--------------------------|---|--|
| No load output voltage   | 50 Vdc  |  |
| Ripple output current    | 5% (ripple = peak/average total 100 Hz)         |  |
| Output PstLM             | ≤ 1 at full load @ rated input voltage          |  |
| Output SVM               | ≤ 0.4 at full load @ rated input voltage        |  |

## Protection functions output side

page 1



Art. 164486

| Short circuit protection         | Yes  |   |  |  |
|----------------------------------|--|---|--|--|
|                                  |  |   |  |  |
| Connection terminals             |  |   |  |  |
| Connection terminal type         | 45° Push in terminal                           |   |  |  |
| Wire cross section               | Input wire: 0.751.5 mm <sup>2</sup> ; 0        | Output wire: 0.51.5 mm <sup>2</sup>     |  |  |
| Wire stripping length            | 89 mm  |   |  |  |
|                                  | ·  |   |  |  |
| Degree of protection             |  |   |  |  |
| Protection rating                | IP20   | IP20                                    |  |  |
|                                  | ·  |   |  |  |
| Operating data                   |  |   |  |  |
| Set output current               | ent DIP switch adjusts the current: 200-400 mA |   |  |  |
| Default current                  | 100 mA   | 100 mA                                  |  |  |
| Output voltage range             | 3040 Vdc                                       | 3040 Vdc                                |  |  |
| Noise leve                       | < 20 dB, at full load @ 100 d                  | < 20 dB, at full load @ 100 cm distance |  |  |
|                                  | '  |   |  |  |
| Circuit breaker / Inrush current |  |   |  |  |
|                                  | Inrush current Ipeak: 12.68 A                  | Inrush current Twidth: 34.4 µs          |  |  |

## Supplementary instructions

MCB loading quantity

• The luminaire manufacturer is responsible for measuring and verifying the EMI compliance of the complete luminaire, as the level of radio interference will vary depending on the luminaire construction. Especially primary and secondary cable lengths and their routing may have a significant effect on radio interference.

B10

163

C10

216

B16

261

C16

346

MCB type

Units

## **Protection**

- Over voltage protection: Hiccup mode. Protection will trigger when load voltage exceed specified output voltage and will auto recover after the fault mode is removed.
- Short circuit protection: Hiccup mode. Protection device will trigger when short circuit and will auto recover after the fault mode is removed.

version: 202301202-1.4



Art. 164486

# **Environmental specifications**

| Operating temperature  | -20+45°C  |
|------------------------|---|
| Storage temperature    | -25+85°C  |
| Working humidity       | 10%90%  |
| Store humidity         | 5%90%   |
| Lifetime               | at Tc 80°C: 30,000 hrs; at Tc 70°C: 50,000 hrs; @ 230 Vac |
| Maximum Tc temperature | 80°C  |

# Safety & EMC compliance

| ENEC+CE |
|---------|
|         |
|         |
|         |
|         |
|         |
|         |
|         |
|         |
|         |
|         |
|         |
|         |
|         |
|         |
|         |

| CCC |  |  |
|-----|--|--|
|     |  |  |
|     |  |  |
|     |  |  |
|     |  |  |
|     |  |  |
|     |  |  |
|     |  |  |
|     |  |  |
|     |  |  |
|     |  |  |
|     |  |  |
|     |  |  |
|     |  |  |
|     |  |  |
|     |  |  |

| SAA |  |  |   |
|-----|--|--|---|
|     |  |  |   |
|     |  |  |   |
|     |  |  |   |
|     |  |  | _ |
|     |  |  | _ |
|     |  |  |   |
|     |  |  |   |
|     |  |  | _ |
|     |  |  | _ |
|     |  |  | _ |
|     |  |  | _ |
|     |  |  | _ |
|     |  |  | _ |
|     |  |  | _ |
|     |  |  | _ |
|     |  |  |   |

version: 202301202-1.4

Errors excepted. We reserve the right to make alterations in the interest of improving our products.



Art. 164486

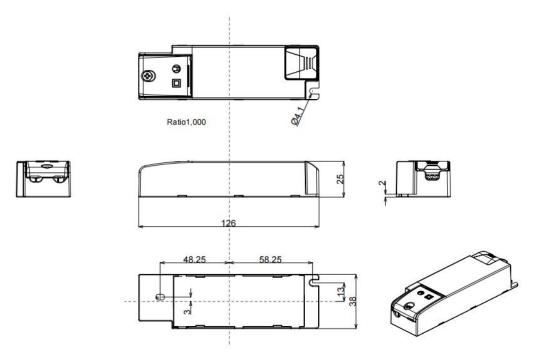
## **Dimensions**

#### Housing dimensions

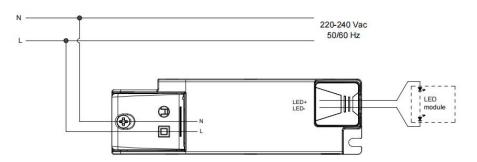
| Length (L) | 126 mm   |
|------------|----------|
| Width (W)  | 38 mm    |
| Height (H) | 25 mm    |
| Weight     | 0.059 kg |

## Packaging details

| Packing units | 100 pcs            |
|---------------|--------------------|
| Carton size   | 390 x 262 x 158 mm |
| Weight        | 6.58 kg            |



## Wiring diagram




- All connections must be as short as possible to ensure good EMI performance.
- The luminaire wire should keep a certain distance from the LED power supply and other wires (5 10 cm is preferred).
- No secondary switches are allowed.
- Incorrect wiring can damage the LED.
- The wire must be well protected against short circuit.

page 4



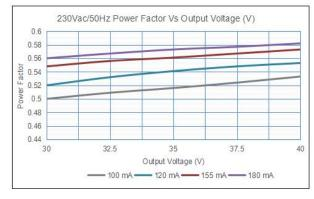
Art. 164486

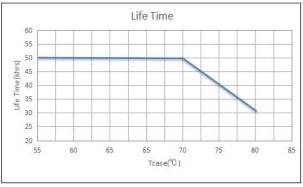
## Adjustable output current with dip-switch

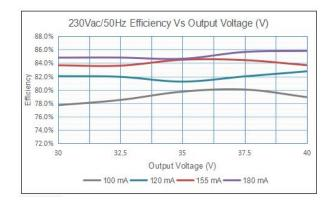


| lout   | 1   | 2   |
|--------|-----|-----|
| 100 mA | OFF | OFF |
| 120 mA | ON  | OFF |
| 155 mA | OFF | ON  |
| 180 mA | ON  | ON  |

## **Technical information**







page 5