

Art.161584

Product features

- Flicker-free LED driver
- Built-in isolated adjustable power LED driver
- Current adjustment via DIP-switch
- Output current: 500...850 mA
- Max. output power 35 W
- For luminaires with protection class I
- 5-year warranty





Product specifications

161584 ID LCCB 35/230/500-850 DIP FV1

Output current	Input voltage	Output voltage	Efficiency @full load	Current accuracy	Power factor	Dimension LxWxH (mm)
500850 mA	220240 Vac 220240 Vdc	1554 Vdc	87%	± 5%	0.9	278x30x21

Electrical specifications

Mains voltage supply

Rated input voltage range	220240 Vac
Max. input voltage range	198264 Vac
Rated frequency range	0/50/60 Hz
Max. input current	0.22 A @ 230 Vac

Battery operation

DC voltage range	220240 Vdc
Max. DC voltage range	176276 Vdc

Protection against voltage peaks

Withstand voltage	I/O: 3.0 kVac, I/FG: 1.5 kVac, O/FG: 1.5 kVac; < 5 mA, 60 sec			
Mains surge immunity	L-N 1 kV, L-FG 2 kV, N-FG 2 kV			

Total harmonic distortion (THD)

At rated input voltage range @ full load	20%

page 1



Art.161584

Output data

Output current tolerance	± 5% at rated input voltage range		
No load output voltage	60 Vdc		
Ripple output current	5% (ripple = peak/average total 100 Hz)		
Output PstLM	≤ 1 at full load @ rated input voltage		
Output SVM	≤ 0.4 at full load @ rated input voltage		

Protection functions output side

Overvoltage protection	The output voltage is less than or equal to 60 V			
Overpower protection	The output power is less than or equal to 42 W			
Short circuit protection	Hiccup mode. Protection device will trigger when short circuit and will auto recover after the fault mode is removed.			

Dimming operation and interface

Standby power consumption

Connection terminals

Connection terminal type	Push in terminal		
Wire cross section	Input and output wire: 0.51.5 mm²		
Wire stripping length	89 mm		

Degree of protection

Protection rating	IP20
· · · · · · · · · · · · · · · · · · ·	·· =•

Operating data

Output current range	DIP-switch adjusts the current: 500 mA, 550 mA, 600 mA, 650 mA, 700 mA, 750 mA, 800 mA, 850 mA				
Default current	500 mA				
Output voltage range	1554 Vdc				

Circuit breaker / Inrush current

	Inrush current Ipeak: 16.3 A			Inrush current Twidth: 204 μs		
MCB loading quantity	MCB type	B10	C10		B16	C16
	Units	22	3.	7	35	59

Supplementary instructions

• The luminaire manufacturer is responsible for measuring and verifying the EMI compliance of the complete luminaire, as the level of radio interference will vary depending on the luminaire construction. Especially primary and secondary cable lengths and their routing may have a significant effect on radio interference.

page 2

version: 20240229-2.0



Art.161584

Environmental specifications			
Operating temperature	-20+50°C		
Storage temperature	-25+85°C		
Working humidity	10%90%		
Store humidity	5%95%		
Lifetime	at Tc 75°C: 50,000 hrs @ 230 Vac		
Maximum Tc temperature	75°C		

Safety & EMC compliance

ENEC+CE
EN 61347-2-13:2014/A1:2017
EN 61347-1:2015
EN 62384:2006/A1:2009
EN 55015:2019/A11:2020
EN 61000-3-2:2019
EN 61000-3-3:2013
EN 61547:2009
EN 300 330 v2.1.1:2017

ccc		

SAA
AS/NZS IEC 61347.2.13.2013
AS/NZS 61347.1:2016

Dimensions

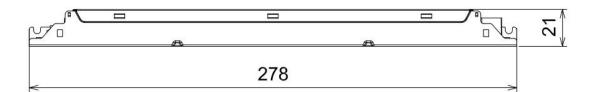
Housing dimensions

Length (L)	278 mm
Width (W)	30 mm
Height (H)	21 mm
Weight	0.21 kg

Packaging details

Packing units	56 pcs
Carton size	375 x 325 x 185 mm
Weight	10.6 kg








page 3



Art.161584

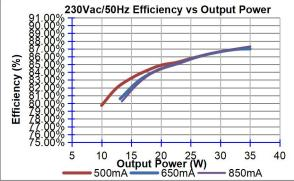
Wiring diagram

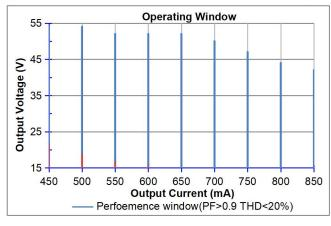


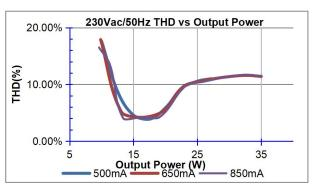
- All connections must be as short as possible to ensure good EMI performance.
- The luminaire wire should keep a certain distance from the LED power supply and other wires (5...10 cm is preferred).
- No secondary switches are allowed.
- Incorrect wiring can damage the LED.
- The wire must be well protected against short circuit.

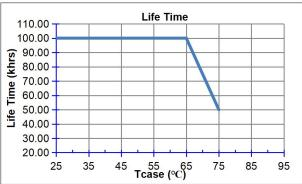
Technical information











It's important to set output current (AOC value) according to LEDs voltage, make sure the power is within 35W +5%

Adjustable output current with DIP-switch

35.2

35.7

Vout (V)	Pout (W)	lout (mA)	1	2	3
1554	27	500	-	-	-
1554	29.7	550	-	-	ON
1554	32.4	600	-	ON	-
1554	35.1	650	-	ON	ON
1550	35	700	ON	-	-
1547	35.25	750	ON	-	ON

800

850

ON

ON

page 4

ON

15...44

15...42

ON

ON



Art.161584

version: 20240229-2.0