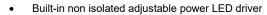


₹25 (€ & EL (2)

ID LCCB 100/230/250-800 0-10V NFC FV1 A

Art. 163199

Product features



- AUX source:12 V / 0.1 A
- Current adjustment via NFC
- Support 0..10 V Dimming
- Output current 250...800 mA
- Max. output power 100 W
- DC emergency
- Flicker-free, dimming range 0%...100% (amplitude dimming)
- Current output default value 100%
- For luminaires with protection class I





Product specifications

163199 ID LCCB 100/230/250-800 0-10V NFC FV1 A

Output current	Input voltage	Output voltage	Efficiency @full load	Current accuracy	Power factor	Dimension LxWxH (mm)
250800 mA	220240 Vac 220240 Vdc	80220 Vdc	93% (@ 125 V 800 mA)	± 5%	0.9 (Output Power > 20 W)	360 x 30 x 16

Electrical specifications

Mains voltage supply

Rated input voltage range	220240 Vac
Max. input voltage range	198264 Vac
Rated frequency range	0/50/60 Hz
Max. input current	0.52 A @ 230 Vac & 0.52 A @ 230 Vdc

Battery operation

DC voltage range	220240 Vdc
Max. DC voltage range	176276 Vdc

Protection against voltage peaks

Withstand voltage	l/p-FG: 1.5 kVac, < 5 mA 60 sec, l/p-Dim: 1.5 kVac, < 5 mA 60 sec, O/p-Dim: 1.5 kVac, < 5 mA 60 sec
Mains surge immunity	L-N 1 kV, L-FG 2 kV, N-FG 2 kV

Total harmonic distortion (THD)

At rated input voltage range @ full load	20%
--	-----

page 1



Art. 163199

	Ou	tput	data
--	----	------	------

Output current tolerance	± 5% at rated input voltage range
No load output voltage	250 Vdc
Ripple output current	5% (ripple = peak/average total 100 Hz)
Output PstLM	≤ 1 at full load @ rated input voltage
Output SVM	≤ 0.4 at full load @ rated input voltage
DC emergency level	Current output decreased to 15% (programmable)

Protection functions output side

Overvoltage protection	The output voltage is less than or equal to 250 V
Overpower protection	The output power is less than or equal to 110 W
Short circuit protection	Hiccup mode. Protection device will trigger when short circuit and will auto recover after the fault mode is removed.

Dimming operation and interface

Standby power consumption	≤ 0.5 W
Dimming mode	010 V dimming
Dimming method	Amplitude dimming
Dimming current range	0%100%

Connection terminals

Connection terminal type	0° push in terminal
Wire cross section	Input wire: 0.51.5 mm², Output wire: 0.21.5 mm²
Wire stripping length	89 mm

Degree of protection

Protection rating	IP20

Operating data

Output current range	NFC control adjusts the current: 250800 mA
Default current	250 mA
Output voltage range	80220 Vdc

Circuit breaker / Inrush current

	Inrush current Ipeak: 57.2 A			Inrush current Twidth: 206 µs		
MCB loading quantity	MCB type	B10	C10		B16	C16
	Units	5	9		8	14

page 2



Art. 163199

Supplementary instructions

- The luminaire manufacturer is responsible for measuring and verifying the EMI compliance of the complete luminaire, as
 the level of radio interference will vary depending on the luminaire construction. Especially primary and secondary cable
 lengths and their routing may have a significant effect on radio interference.
- For the push DIM function, please follow our instructions, which can be downloaded from www.cupower.com.
- The recommended NFC communication distance: 5...20 mm.

Environmental specifications			
Operating temperature	-25+55°C		
Storage temperature	-40+80°C		
Working humidity	10%90%		
Store humidity	5%95%		
Lifetime	at Tc 85°C: 50,000 hrs @ 230 Vac		
Maximum Tc temperature	85°C		

Safety & EMC compliance

ENEC+CE
EN 61347-2-13:2014/A1: 2017
EN 61347-1: 2015
EN 62384:2006/A1: 2009
EN 55015:2019/A11: 2020
EN 61000-3-2: 2019
EN 61000-3-3: 2013
EN 61547:2009
EN 300 330 V2.1.1: 2017
EN 62493: 2015

CCC		
1		
1		
1		
1		
1		
/		
1		
/		
1		

S	AA
	AS/NZS IEC 61347.2.13.2013
	AS/NZS 61347.1: 2016
	1
	1
	1
	<i>I</i>
	l .
	/
	1

page 3



Art. 163199

Dimensions

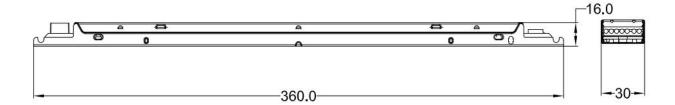
Housing dimensions

Length (L)	360 mm
Width (W)	30 mm
Height (H)	16 mm
Weight	0.21 kg
TTOIGHT	0.21 1.9


Packaging details

Packing units	20 pcs
Carton size	381 x 128 x 103 mm
Weight	4.6 kg





Wiring diagram



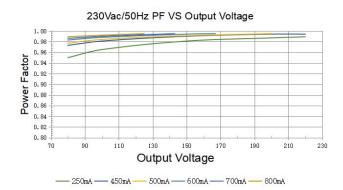
- All connections must be as short as possible to ensure good EMI performance.
- The luminaire wire should keep a certain distance from the LED power supply and other wires (5...10 cm is preferred).
- No secondary switches are allowed.
- Incorrect wiring can damage the LED.
- The wire must be well protected against short circuits.

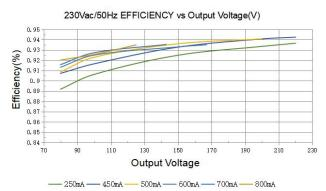
page 4

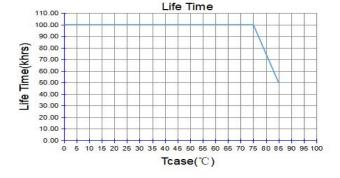


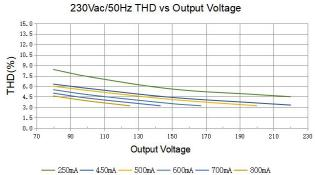
Art. 163199

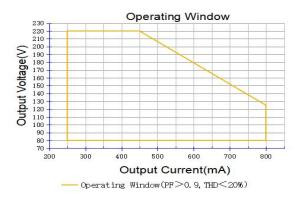
Technical information











It's important to set the output current (AOC value) according to the LED voltage and make sure the power is within 75 W + 5%.

Example of AOC settings

V LED (Vdc)	AOC max	Pout (W)
220	454 mA	100
200	500 mA	100
150	666 mA	100
125	800 mA	100