XZ-CH45B-420105-D Art. 160341

🕷 ඟ CB 🕯 💩 CE 🧟

Product features

- 1-10V dimming independent LED driver •
- Flicker-free LED driver •
- DIP control adjusts the current •
- Output current 900...1050 mA by DIP Switch adjust
- Max. output power 44.1 W •
- For luminaires with protection class II .
- 5 years warranty -



Product specifications

160341 XZ-CH45B-420105-D

| Output current | Input voltage | Output voltage | Efficiency @full load | Current accuracy | Power factor @full load | Dimension LxWxH (mm) |
|----------------|---------------|----------------|--------------------------|---------------------|----------------------------|-------------------------|
| 1050mA | 000 040 \/ | Vac 3042Vdc | 86% | ± 5% | ≥ 0.9 | 180x40x30 |
| 1000mA | | | 86% | ± 5% | | |
| 950mA | 220240 Vac | | 86% | ± 5% | | |
| 900mA | | | 85% | ± 5% | | |

Electrical specifications

Mains voltage supply

| Rated input voltage range | 220240 Vac |
|---------------------------|-----------------|
| Max. input voltage range | 198264 Vac |
| Rated frequency range | 50/60 Hz |
| Max. input current | 0.3 A @ 230 Vac |

Protection against voltage peaks

| Withstand voltage | I/P-O/P: 3.75 KVac, < 5 mA 60 S; I/P-DIM: 3.75 KVac, < 5 mA 60 S; O/P-DIM: 1.6 KVac, < 5 mA 60 S |
|----------------------|---|
| Mains surge immunity | L-N 1 kV |

Total harmonic distortion (THD)

| At rated input voltage range @ full load | ≤ 20% |
|--|-------|
|--|-------|

Output data

| Output current tolerance | ± 5% at rated input voltage range |
|--------------------------|---|
| No load output voltage | 59Vdc |
| Ripple output current | 5% (ripple = peak/average total 100 Hz) |
| Output PstLM | ≤ 1 at full load @ rated input voltage |

Hunan Xiezhen Electronics Co., Ltd.

Block A&B, Building 11, Innovation Park Linyi Road, BailLutang Town Suxian District, Chenzhou, Hunan - China

www.cupower.com

CUPOWER Europe GmbH

Ahornweg 5a 58675 Hemer - Germany

page 1

XZ-CH45B-420105-D

Art. 160341

| Output SVM | ≤ 0.4 at full load @ rated input voltage |
|----------------------------------|--|
| | |
| Protection functions output side | |
| Short circuit protection | Yes |
| | |
| Connection terminals | |
| Connection terminal type | 45° Push in terminal |
| Wire cross section | Input wire: 0.75-1.5 mm ² ; Output wire: 0.5-1.5 mm ² ; Dimmer wire: 0.5-1.5 mm ² |
| Wire stripping length | 78 mm |
| | ! |
| Degree of protection | |
| Protection rating | IP20 |
| | ! |
| Operating data | |
| Set output current | DIP Switch adjusts the current: 900-1050 mA |
| Default current | 900 mA |
| | |
| Output voltage range | 3042 Vdc |

| | Inrush current Ipeak: 12.7 A Inrush current Twidth: 116.0 µs | | | 16.0 µs | |
|----------------------|--|-----|-----|---------|-----|
| MCB loading quantity | MCB type | B10 | C10 | B16 | C16 |
| | Units | 36 | 36 | 58 | 58 |

Supplementary instructions

- The luminaire manufacturer is responsible for measuring and verifying the EMI compliance of the complete luminaire, as the level of radio interference will vary depending on the luminaire construction. Especially primary and secondary cable lengths and their routing may have a significant effect on radio interference.
- For the push DIM function, please follow our instructions, which can be downloaded from www.cupower.com.

Protection

- Over voltage protection: Hiccup mode. Protection will trigger when load voltage exceed specified output voltage and will auto recover after the fault mode is removed.
- Short circuit protection: Hiccup mode. Protection device will trigger when short circuit and will auto recover after the fault mode is removed.

XZ-CH45B-420105-D

Art. 160341

Environmental specifications

| Operating temperature | -20+45°C |
|------------------------|---|
| Storage temperature | -25+85°C |
| Working humidity | 10%90% |
| Store humidity | 5%90% |
| Lifetime | at Tc 90°C: 30,000 hrs; at Tc 80°C: 50,000 hrs; @ 230 Vac |
| Maximum Tc temperature | 90°C |

Safety & EMC compliance

| ENEC+CE |
|----------------------------|
| EN 61347-1:2015/A1:2021 |
| EN 61347-2-13:2014/A1:2017 |
| EN IEC 62384:2020 |
| EN 61347-1:2015/A1:2021 |
| EN 61347-2-13:2014/A1:2017 |
| EN 62493:2015 |
| |
| |
| |
| |
| |
| |
| |
| |
| |

| ССС |
|------------------|
| GB 17625.1-2012 |
| GB/T 17743-2021 |
| GB 19510.1-2009 |
| GB 19510.14-2009 |
| |
| |
| |
| |
| |
| |
| |
| |
| |
| |
| |

Hunan Xiezhen Electronics Co., Ltd. Block A&B, Building 11, Innovation Park Linyi Road, BailLutang Town Suxian District, Chenzhou, Hunan - China

CUPOWER XZ-CH45B-420105-D

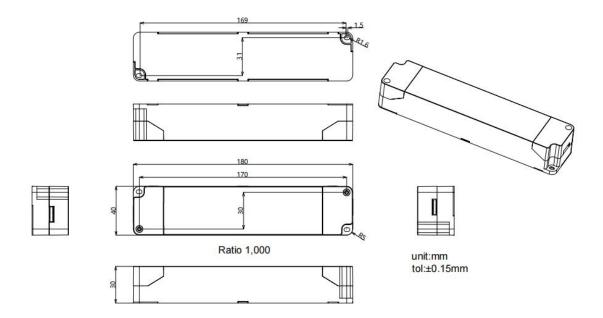
Art. 160341

Dimensions


Housing dimensions

| Length (L) | 180 mm |
|------------|----------|
| Width (W) | 40 mm |
| Height (H) | 30 mm |
| Weight | 0.157 kg |

| Packaging details | |
|-------------------|--------------------|
| Packing units | 45 pcs |
| Carton size | 378 x 194 x 186 mm |
| Weight | 7.5 kg |



Wiring diagram

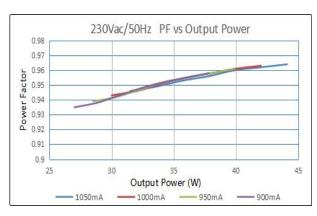


- All connections must be as short as possible to ensure good EMI performance.
- The luminaire wire should keep a certain distance from the LED power supply and other wires (5 10 cm is preferred).
- No secondary switches are allowed.
- Incorrect wiring can damage the LED.
- The wire must be well protected against short circuit.

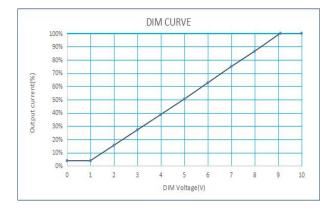
Hunan Xiezhen Electronics Co., Ltd. Block A&B, Building 11, Innovation Park Linyi Road, BailLutang Town Suxian District, Chenzhou, Hunan - China CUPOWER Europe GmbH Ahornweg 5a 58675 Hemer - Germany page 4

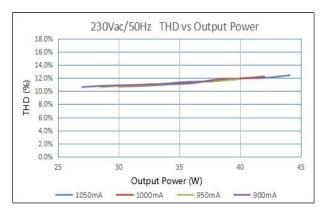
XZ-CH45B-420105-D Art. 160341

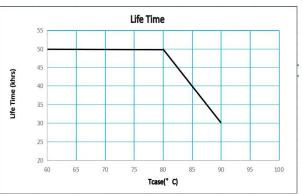
Technical information











Hunan Xiezhen Electronics Co., Ltd. Block A&B, Building 11, Innovation Park Linyi Road, BailLutang Town Suxian District, Chenzhou, Hunan - China